



aerospace
climate control
electromechanical
filtration
fluid & gas handling
hydraulics
pneumatics
process control
sealing & shielding





Electronic, Electric, Analogue and IO-Link Sensors P8S Series

PDE2815TCUK



P8S **Sensors**

Important

Before attempting any external or internal work on the cylinder or any connected components, make sure the cylinder is vented and disconnect the air supply in order to ensure isolation of the air supply.



Note

All technical data in this catalogue are typical data

Air quality is essential for maximum cylinder service life (see ISO 8573).



FAILURE OR IMPROPER SELECTION OR IMPROPER USE OF THE PRODUCTS AND/OR SYSTEMS DESCRIBED HEREIN OR RELATED ITEMS CAN CAUSE DEATH, PERSONAL INJURY AND PROPERTY DAMAGE.

PROPERTY DAMAGE.

This document and other information from Parker Hannifin Corporation, its subsidiaries and authorized distributors provide product and/or system options for further investigation by users having technical expertise. It is important that you analyze all aspects of your application and review the information concerning the product or system in the current product catalog. Due to the variety of operating conditions and applications for these products or systems, the user, through its own analysis and testing, is solely responsible for making the final selection of the products and systems and assuring that all performance, safety and warning requirements of the application are met. The products described herein, including without limitation, product features, specifications, designs, availability and pricing, are subject to change by Parker Hannifin Corporation and its subsidiaries at any time without notice.

SALE CONDITIONS

The items described in this document are available for sale by Parker Hannifin Corporation, its subsidiaries or its authorized distributors. Any sale contract entered into by Parker will be governed by the provisions stated in Parker's standard terms and conditions of sale (copy available upon request).



Contents	Page
P8S Sensors	. 490
Product Overview	
Technical Data	
Dimensions	
Connection Type and Diagram	
Ordering Data	
P8S CPS Sensors	
Product Overview	10-11
Technical Data	
Ordering Data	10-11
Dimensions	
Connection Type and Diagram	10-11
Mountings and Brackets	13
Connectors and Cables	14
P8S Pneumatic Sensors	15
Product Overview	
Dimensions	
Mounting and Bracket	15



P8S Electronic and Reed Sensors

The P8S Series magnetic cylinder sensor enables quick, precise and contactless sensing of the piston's position in cylinders. It is easy to mount, can be used in numerous applications and offers an outstanding price-performance ratio.



Product Overview

As the term magnetic switch suggests, these are operated by magnetic fields; another description widely used is magnetic "SENSOR". As our eyes sense change of light, our ears sense the change of sound, magnetic sensors / switches sense the change of magnetic flux in pneumatic and hydraulic cylinders. When magnetic sensors sense a magnetic field it will give a switching signal, through a control circuit, allowing sensing or control operation to be achieved.

Because of the characteristics of magnetic sensors they can sense a change of magnetic field relative to the position of the magnet, such as in a pneumatic or hydraulic cylinder, whereby the magnet is attached to a moving piston and thus the position of the moving part (ie Piston) can be detected.

The magnet is mounted on the piston of the cylinder and thus moves with the piston.

The magnetic sensor (switch) is fixed either directly to the cylinder or with an additional mounting bracket. When the piston (magnet) moves to the position under a magnetic sensor, the switch will operate due to the change of the magnetic field and give a switching signal.

Thus the position of the piston can be identified and a resulting signal generated to continue the sequence of a circuit.

Magnetic sensors available can be classified into two different groups, they are sensors with contacts which are called mechanically operated or reed sensors and the other type is sensors without contacts and are called solid state type or electronic.

Parker P8S Series sensors are suitable for use with a large range of Sensors. They can either be inserted directly into the cylinder tube extrusion or mounted using additio

nal brackets. For direct mounting the sensor is positioned within the cylinder sensor groove, offering mechanical protection, then securely clamped into postion by a simple turn of a screw. For other cylinder versions there are a number of optional sensors brackets that clamp to the cylinder and offer other mounting positions. To easy installation there

are several cable lengths available with either M8 connnector or flying lead. The electronic sensors are "Solid State", i.e. they have no moving parts. They are provided with

short-circuit protection and transient protection as standard. The built-in electronics make the sensors suitable for applications with high on and off switching frequency where long service life is required.

Please note that for low temperature applications sensors are normally specified for full performance down to -30°C only. High temperature cylinders do not have a magnetic piston and therefore cannot be used with sensors.



Technical Data

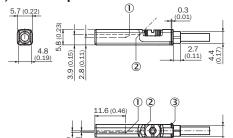
Square body design, insert straight in T-slot, screw 1/4 turn

	Electronic PNP NPN	Electric Reed		
Cylinder type:	Profile	with T-slot		
Cylinder type with adaptor:	Profile with S-slot (doveta	il) Tie rods Round cylinders		
Installation:	Quarter turn, fixed by allen key 2.5 mm or flathead screwdriver			
	29.5 mm	29.5 mm 5 - 30 V AC/DC		
Housing length:	24 mm (NAMUR ATEX)	29.5 mm 5 -120 V AC/DC		
	,	32.5 mm 5 - 230 V AC/DC		
Output Type:	PNP NPN	Reed		
Switching (on/off) switching frequency:	± 1,000 Hz	± 400 Hz		
	· · · · · · · · · · · · · · · · · · ·	Normally Open (NO) Normally Closed (NC) 2-wire		
Output Function:		Normally Open (NO) 3-wire		
Enclosure rating:		P67		
	IP67 (NAMUR ATEX)			
	10 to 30 V DC			
Supply Voltage:	8.2 to 20 V DC (NAMUR 1GD) 10 to 26 V DC (ATEX 3GD)	5 to 30 5 to 120 5 to 230 V AC/DC 2-wire, 3-wire depending on type		
Power consumption:	<= 8 mA	-		
	<= 10 mA (NAMUR, ATEX)	-		
Voltage drop:	<= 2 V	<= 3.5 V 2-wire <= 0.1 V 3-wire		
	<= 2.2 V (NAMUR, ATEX)	-		
Continuous output current la:	<= 100 mA	<= 100 mA 3-wire		
	<= 60 mA (NAMUR) <= 50 mA (ATEX)	<= 500 mA (DC) <= 300 mA (AC)		
Switching capacity:	- 	<= 6 W		
Protection class:	III III 2-wire depending on type			
		III 3-wire		
Response sensitivity:	2.6 to 3.3 mT	2.1 to 3.4 mT		
	2.8 mT (NAMUR, ATEX)	-		
Overrun distance:		0 mm		
	9 mm (NAMUR, ATEX)	-		
Hysteresis:	<= 0.8 mT	-		
Repetability:	<= 0.5 mT (NAMUR, ATEX)	- 0.1 mT		
' '	<= 0.1 mT			
Reverse polarity protection:	Yes	No 2-wire Yes 3-wire		
Short circuit protection:	Yes	res o-wire		
Power-up pulse protection:	Yes (NAMUR, ATEX)			
Fower-up puise protection.	·	a) -30 to 170°C (P)/C cable)		
Ambiant operating temperature range:	-30 to +80 °C (PUR cable) -30 to +70°C (PVC cable) -25 to +80 °C (NAMUR 1GD) -20 to +50°C (ATEX 3GD)			
Shock and vibration resistance:	30 g 11 ms / 10 55 Hz, 1 mm			
EMC:	According to EN 60947-5-2			
International standard:	CE C UL US RoHs Ex IEC IEC Ex			
Housing material:	Plastic polyamid PA12			
Screw material:	Stainless steel			
Cable material:	PUR (Polyurethane) PVC (Polyvinyl Chloride)			
Cable Haterian	0.14 mm² 0,12 mm² depending on type			
Conductor cross-section:	the state of the s	NAMUR, ATEX)		
Indication LED colour:	Yellow. no	LED reed NC		
Connector:		s) None (Flying lead)		
	()			



Dimensions in mm (inch)

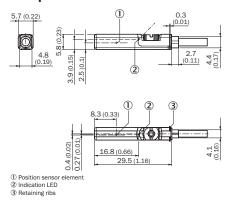
PNP, NPN Output 10 to 30 V DC



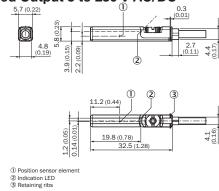
16.9 (0.67)

- Position sensor element
 Indication LED
 Retaining ribs

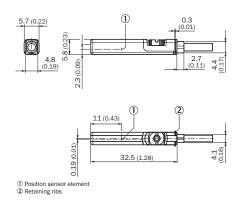
Reed Output 5 to 30 V AC/DC



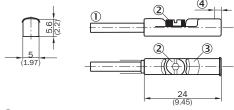
Reed Output 5 to 230 V AC/DC



Reed Output 5 to 120 V AC/DC

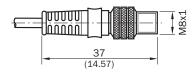


NAMUR ATEX 1G, 1D, ATEX 3G, 3D



- Connection
 Fixing screw
 Indication LED
- Position of sensor element; short overrun distance: 2 mm; long overrun distance: 1.7 mm

Connector M8R



Installation

Square body design, Insert straight in T-slot, screw 1/4 turn

With Adaptor in S-Dovetail Slot

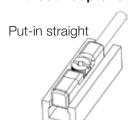




Note:

The adaptor is delivered with each sensor.

Without Adaptor directly in T-Slot



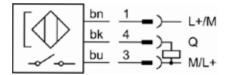




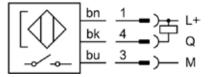


Connection type and diagram

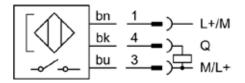
PNP NO



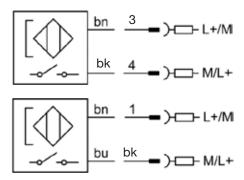
NPN NO



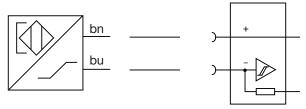
Reed NO 3-wire



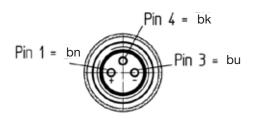
Reed NO 2-wire



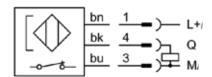
NAMUR NQ ATEX 1G, 1D



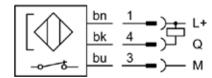
Pin assignment, M8 with knurled nut



PNP NC

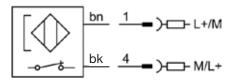


NPN NC

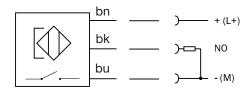


bn: brown bk: black bu: blue Q: load M: Mass L+: Power

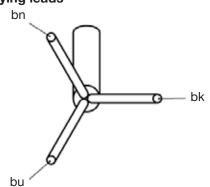
Reed NC 2-wire



PNP NQ ATEX 3G, 3D



Flying leads



Ordering Data Square body design, Insert straight in T-slot, screw 1/4 turn

Output, Function, Cable & Supply Voltage	Order Code	Weight [g]	For Product Series
With flying leads, PUR cable IP67			
Electronic PNP-NC, with LED, 3-wire, 3 meter, 10-30 V DC	P8SAGQFAX	35	All Series
Electronic PNP-NC, with LED, 3-wire, 10 meter, 10-30 V DC	P8SAGQFDX	105	All Series
Electronic PNP-NO, with LED, 3-wire, 3 meter, 10-30 V DC	P8SAGPFAX	35	All Series
Electronic PNP-NO, with LED, 3-wire, 10 meter, 10-30 V DC	P8SAGPFDX	105	All Series
Electronic NPN-NC, with LED, 3-wire, 3 meter, 10-30 V DC	P8SAGMFAX	35	All Series
Electronic NPN-NC, with LED, 3-wire, 10 meter, 10-30 V DC	P8SAGMFDX	105	All Series
Electronic NPN-NO, with LED, 3-wire, 3 meter, 10-30 V DC	P8SAGNFAX	35	All Series
Electronic NPN-NO, with LED, 3-wire, 10 meter, 10-30 V DC	P8SAGNFDX	105	All Series
Electric Reed-NO, with LED, 3-wire, 3 meter, 5-30 V AC/DC	P8SAGSFAX	35	All Series
Electric Reed-NO, with LED, 3-wire, 10 meter, 5-30 V AC/DC	P8SAGSFDX	105	All Series
Electric Reed-NO, with LED, 2-wire, 3 meter, 5-30 V AC/DC	P8SAGRFAX	35	All Series
Electric Reed-NO, with LED, 2-wire, 10 meter, 5-30 V AC/DC	P8SAGRFDX	105	All Series
Electric Reed-NO, with LED, 2-wire, 3 meter, 5-230 V AC/DC	P8SAGRFAX2	35	All Series
Electric Reed-NO, with LED, 2-wire, 10 meter, 5-230 V AC/DC	P8SAGRFDX2	105	All Series
Electric Reed-NC, No LED, 2-wire, 3 meter, 5-120 V AC/DC	P8SAGEFFX1	35	All Series
Electric Reed-NC, No LED, 2-wire, 10 meter, 5-120 V AC/DC	P8SAGEFRX1	105	All Series
Electric Reed-NO, with LED, 2-wire, 3 meter, 5-120 V AC/DC Electric Reed-NO, with LED, 2-wire, 3 meter, 5-230 V AC/DC	P8SAGRFLX1 P8SAGRFLX2	35	All Series All Series
Electric Reed-NO, with LED, 2-wire, 3 meter, 5-120 V AC/DC	P8SAGRFLX1	35	All Series
Electronic PNP-NC, with LED, 3-wire, 3 meter, 10-30 V DC	P8SAGQFLX	35	All Series
Electronic PNP-NO, with LED, 3-wire, 3 meter, 10-30 V DC	P8SAGPFLX	35	All Series
With M8 knurled screw, PUR cable IP67			
Electronic PNP-NC, with LED, 3-wire, 0,3 meter, 10-30 V DC	P8SAGQCHX	15	All Series
Electronic PNP-NO, with LED, 3-wire, 0,3 meter, 10-30 V DC	P8SAGPCHX	15	All Series
Electronic NPN-NC, with LED, 3-wire, 0,3 meter, 10-30 V DC	P8SAGMCHX	15	All Series
Electronic NPN-NO, with LED, 3-wire, 0,3 meter, 10-30 V DC	P8SAGNCHX	15	All Series
Electric Reed-NO, with LED, 3-wire, 0,3 meter, 5-30 V AC/DC	P8SAGSCHX	15	All Series
Electric Reed-NC, No LED, 2-wire, 0,3 meter, 5-30 V AC/DC	P8SAGECNX	15	All Series
Electric Reed-NO, with LED, 2-wire, 0,3 meter, 5-30 V AC/DC	P8SAGRCHX	15	All Series
For ATEX IP67			
Electronic PNP-NO, with LED, 3-wire, 3 meter, 10-26 V DC, PUR	P8SAGPFAXS	35	ATEX Series 3G, 3D
NAMUR-NO, with LED, 2-wire, 5 meter, 8,2-20 V DC, PVC	P8SAGDFMXW *	55	ATEX Series 1G, 1D
NAMUR-NO, with LED, 2-wire, 10 meter, 8,2-20 V DC, PVC	P8SAGDFTXW *	105	ATEX Series 1G, 1D
	. 00/(02) 1/(1)	. 50	. 112 (331100 14, 12

Note:

-30 to +80 °C (PUR cable) I -30 to + 70 °C (PVC cable) I -25 to +80 °C (NAMUR 1GD I -20 to +50 °C (ATEX 3GD) All sensors are with an adaptor for S-dovetail Parker type OSP grooves.

* with an aluminium adaptor



Sensors



P8S Continuous Position Sensors

Many applications require more than just end of stroke sensing of an actuator, but traditional methods of continuous sensing are expensive to implement. Parker's CPS (Continuous Position Sensing) series of the P8S

sensor family enables quick, precise and contactless continuous position sensing of a piston in standard Sensors. This offers an outstanding price/perfomance ratio.

Product Overview

P8S Continuous Position Sensors detect continuously the position of the piston of pneumatic cylinders using a direct, non-contact technology along the length of the sensors, measuring ranges from 32 to 256 mm. They can be mounted in T-slots without the need for additional accessories for cylinders built with common T-slot dimensions. Mounting on other cylinder types ie round cylinders type is possible with adaptors. The sensor settings can be adjusted during

installation and during operation later on, using a teach button or, depending on the variant, using IO-Link.

The sensors continuously supply data via analogue outputs or IO-Link. Analogue position sensors, for current or voltage, have a voltage output of 0 V ... 10 V as well as a current output of 4 mA ... 20 mA. It enables flexible machine concepts making it possible to solve tasks in areas such as quality monitoring and process control in conjunction with pneumatic cylinders. This continuous transfer of position data upgrades the functionality of the pneumatic cylinders by making them more intelligent and as a result, more versatile.

Technical Data

lechnical Data	
Cylinder type:	Profile with T-slot
Installation:	Drop in, fixed by allen key 1.5 mm
Measuring range:	32 to 256 mm depending on type 1)
Housing length:	45 to 269 mm depending on type
Output Function:	Analogue IO-Link
Analogue output (voltage):	0 to 10 V -
Analogue output (current):	4 to 20 mA -
Teach-in:	Yes
Enclosure rating:	IP 67 (according to EN 60529)
Supply Voltage: 2)	15 to 30 V DC
Power consumption: 3)	<= 22 mA (analogue) <= 25 ma (IO-Link)
Max load resistance: 4)	<= 500 Ω
Min load resistance: 5)	<= 2 kΩ
Protection class:	III
Time delay before availability:	1.5 s
Required magnetic field sensitivity:	3 mT / 2 mT (Analogue) 3 mT (IO-Link)
Resolution: ⁽¹⁾	0.03% full scale range (max >=0.05 mm)
Linearity error: 7)	0.3 mm
Repeat accuracy: 8	0.06% full scale range (>= 0.1 mm)
Sampling rate: 9	1 ms
Indication LED colour:	Yellow (Analogue)
Reserve polarity protection:	Yes (Analogue)
Short circuit protection:	Yes (Analogue)
Ambiant operating temperature range:	-20 to +70 °C (PUR cable)
Shock and vibration resistance:	30 g 11 ms / 10 55 Hz, 1 mm
EMC: 10)	According to EN 60947-5-2
International standard:	CE C UL US CCC (not applicable) RoHs IO-Link
UL file No:	On request
Housing material:	Plastic polyamid PA12
Screw material:	Stainless steel
Cable material:	PUR (Polyurethane)
Conductor cross-section:	0.08 mm ²
Connector:	M12 (IO-Link) or M8 (Analogue)



- 1) + 1 mm
- ²⁾ Reverse-polarity protected, operation in short-circuit protected network: max. 8 A.
- 3) Without load
- $^{\mbox{\tiny 4)}}$ Power output, at 24 V
- 5) Voltage output
- ⁶⁾ FSR: Full Scale Range; max. measuring range.
- ⁷⁾ At 25 °C, linearity error (maximum deviation) depending on response curve and minimal deviation function.
- ⁸⁾ At 25 °C, repeatability magnet movement in one direction.
- ⁹⁾ Only in standard mode, not in IO-Link mode.
- ¹⁰⁾ The analogue measured value can deviate under transient conditions.



Continuous Position Sensing

Analogue signal or IO-Link communication for linear cylinders many applications require more than just end of stroke sensing of an actuator, but traditional methods of continuous sensing are expensive and difficult to implement. Parker's CPS series of the P8S sensor family enables quick, easy, precise, and contactless position sensing of a piston. This can be installed on a standard linear actuator and offers an outstanding price to performance ratio.

-Dayler o

Product Features:

Continuous position sensing

- IO-Link communication with M12 connector
- · No modification to the actuator
- Analogue version with M8 connector
- 5 sizes with sensing ranges from 32 mm to 256 mm
- IP67 design suitable for any industrial application
- Yellow teach button for easy set-up

Technical specification:

1 ms sampling rate 0.03% full scale resolution 0.06% full scale repeatability 0.3 mm Linearity error

How it works:

The CPS product detects the position of an actuator via the magnet on the piston. The sensor settings can easily be adjusted during installation using the yellow teach button or during operation over the IO-Link communication. This upgrades the functionality of the pneumatic actuator by making it more intelligent and versatile in support of the Industry 4.0 initiative.

How it connects:

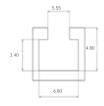
Analogue version has a M8 connector and a voltage output of 0-10V as well as a current output of 4-20mA. IO-Link version has a M12 connector and transmits position via 2 bytes of process input data and also allows for parameter control of measuring range and locking of the teach button. It can be controlled by Class A or Class B IO-Link Masters.

How it installs:

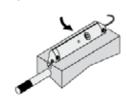
The Parker CPS requires the use of a magnetic piston. The product will ft T-slot cylinders without any additional mounting hardware.

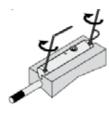
Without Adaptor:

Direct drop-in T-slot T-slot dimensions [mm ± 0.1]



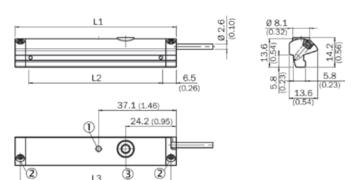
- 1) Pivot sensor into the slot
- 2) Teach the CPS unit the desired measuring range
- 3) Tighten set screws







Dimensions in mm (inch)



Order Code				
L1	L2 *	L3	Analogue	IO-Link
45	32	40	P8SAGACHA	P8SAGHMHA
77	64	72	P8SAGACHB	P8SAGHMHB
141	128	136	P8SAGACHD	P8SAGHMHD
205	192	200	P8SAGACHF	P8SAGHMHF
269	256	264	P8SAGACHH	P8SAGHMHH

^{*}L2 equal to the measuring range

- ① Function indicator
- ② Fixing screw
- 3 Teach-in button

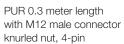
Note:

PUR cable with M12 (IO-Link) or M8 (Analogue) male connector knurled nut, 4-pin, 0,3 meter length. Please consult for measuring range 96, 160 & 224 mm.

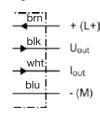
Connection type and diagram

IO Link version

wht 2 not connected blk | 4 C blu | 3 - (M)



Analogue version



PUR 0.3 meter length with M8 male connector knurled nut, 4-pin

Ordering Data Drop in in T-slot

Output	Measuring length	Configuration Option	Order Code	Weight [g]	For product series
	32 mm		P8SAGACHA	16	
	64 mm	1	P8SAGACHB	26	
Analogue	128 mm	Teach Button	P8SAGACHD	46	With T-slot groove *
	192 mm		P8SAGACHF	66	_
	256 mm		P8SAGACHH	86	-
	32 mm		P8SAG HMHA	20	
IO-l ink 128 mm 1		P8SAGHMHB	30		
	128 mm	Teach Button or IO-Link parameter	P8SAGHMHD	50	With T-slot groove *
	192 mm		P8SAGHMHF	70	
	256 mm		P8SAGHMHH	90	

^{*} Required magnetic field sensitivity: 3mT / -2 mT (Analogue) / 3mT (IO-Link) Note:

PUR cable with M12 (IO-Link) or M8 (Analogue) male connector knurled nut, 4-pin, 0,3 meter length. Please consult for measuring range 96, 160 & 224 mm.



Mountings and brackets

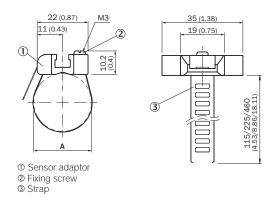
For products series	Oder code	Weight [g]
Tie rods, VRS/VRA	P8S-TMA0X	65
Tie rods, P1D-T Ø 32-100	P8S-TMA07	10
Tie rods, P1D-T Ø 125-320	P8S-TMA08	32
T-Slot OSP Ø 10	8872FIL	3
T-Slot P Series Ø 16	8865FIL	4
T-Slot P Series Ø 25-80	8866FIL	5
Round cylinder Ø10-25	P8S-TMC01	27
Round cylinder Ø 32-63	P8S-TMC02	29
Round cylinder Ø 80-125	P8S-TMC03	32
S-Dovetail OSP, pack of 10	P8S-TMA09	10

Ambient temperature -30 to +80 °C

All mountings can be moved on the cylinder body before screwing in place and then putting sensors in the slots.

Dimensions in mm (inch)

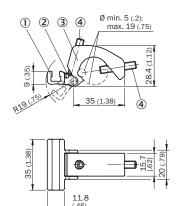
P8S-TMC01, 02 & 03



Oder code	D [mm]	
P8S-TMC01	8 to 25	Clamping ring in nickel silver,
P8S-TMC02	32 to 63	screw in stainless steel, sensor
P8S-TMC03	80 to 130	mounting zinc diecast

P8S-TMA0X

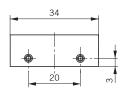
(Zinc diecast, zinc plated screws.)

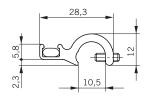


- ① Sensor adaptor with T-Slot
- ② Fixing for cable < Ø 3.2 mm (0.126 inch)
- 3 Cylinder adaptor
- Mounting screws M5

P8S-TMA07

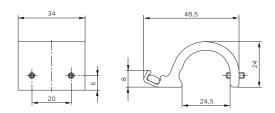
(anodised aluminium, zinc plated screws) Tie-Rods Cylinders Ø 32 to 100 mm





P8S-TMA08

(anodised aluminium, zingued screws) Tie-Rods Cylinders \varnothing 125 to 320 mm



Male connectors for connecting cables

Cable connectors for producting your own connecting cables.

The connectors can be quickly attached to the cable without special tools. Only the outer sheath of the cable is removed.

The connectors are available for M8 screw connector and meet protection class IP65.

Technical Data

Operating voltage: max. 32 V AC/DC

Opertaing current per contact: max. 4 A

Connection cross section: 0.25... 0.5 mm² (conductor diameter min 0.1 mm)

Protection class: IP65 and IP67 when plugged and screwed down (EN 60529)

Temperature range: - 25... + 85°C

Connector	Weight kg	Order Code
M8 screw connector		P8CS0803J
M12 screw connector	0.022	P8CS1204J



Cables to extend cable sensor lengths with M8*

Description	Order Code	Weight [g]	For Product Series
Cable flex PVC 3 meter with 8mm snap-in connector / flying leads	9126344341	70	P8S Sensors with M8
Cable flex PVC 10 meter with 8mm snap-in connector / flying leads	9126344342	210	P8S Sensors with M8
Cable PUR 3 meter with 8mm snap-in femelle connector / flying leads	9126344345	70	P8S Sensors with M8
Cable flex PUR 10 meter with 8mm snap-in connector / flying leads	9126344346	210	P8S Sensors with M8
Cable PVC 2.5 meter with M8 screw connector / flying leads	KC3102	60	P8S Sensors with knurled M8
Cable PVC 5 meter with M8 screw femelle connector / flying leads	KC3104	120	P8S Sensors with knurled M8

^{*}Note: not applicable for P8S CPS Sensors as no cable available

Pneumatic sensor for Tie-Rods Cylinders

An ideal solution where a direct pneumatic signal is wanted from a cylinder sensor to a pneumatic control system, for example. This could be a machine or device in which only compressed air is available, and an electricity supply to normal cylinder sensors would involve serious problems or considerable expense.

Function:

Non-contacting sensing of a pneumatic cylinder, triggering an output signal (conn. 2) from the integrated 3/2 NC valve, which is activated by a magnetic field or iron core and has a return spring. If more than one sensor is used with a cylinder there must be a distance of at least 20 mm between sensors to prevent them influencing each other.

To avoid interference, there must be a minimum spacing of 15 mm to steel details.

The outlet (conn. 3) must not be blocked or restricted as this can impair the function of the sensor.

The sensor is fastened to the cylinder using the special sensor fixing.

Technical data:

Working pressure: min 2 to max 6 bar Temperature: -15 to +60 °C

Air quality: 3.4.3 to ISO 8573-1 (must be oil free)

Function: 3/2 NC valve Flow: 40 NI per minute

Connection: for plastic pipe with 2,5-3 mm

internal diameter

Activation distance: for magnet: min 9 mm Activation distance: for Fe: approx. 2 mm

Repetition accuracy: +/- 0.2 mm

Cylinder velocity: max 1 m/s (depends on magnetic

field, interference from steel in environment, signal length requirement from control system....)

Distance between sensors: min 20 mm

Distance from sensor

to steel details: min 15 mm

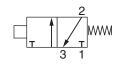
Fixing: with sensor fixing or with an M4 thread

in case

Sensing: non-contacting (also through a wall of

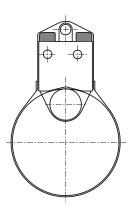
non-magnetic material)



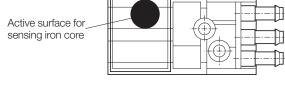


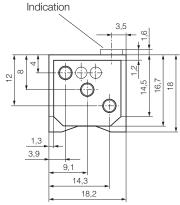
Description	Weight [kg]	Order code
Pneumatic sensor	0.02	P8S-A34X
Cylinder fixing bore Ø32 to Ø125 mm	0.01	P8S-AMA1

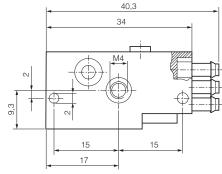
Cylinder fixing - Tie-Rods Cylinders Ø 32 to 100 mm



Dimensions (mm)









Parker Worldwide

Europe, Middle East, Africa

AE – United Arab Emirates, Dubai

Tel: +971 4 8127100 parker.me@parker.com

AT – Austria, Wiener Neustadt Tel: +43 (0)2622 23501-0 parker.austria@parker.com

AT – Eastern Europe, Wiener Neustadt

Tel: +43 (0)2622 23501 900 parker.easteurope@parker.com

AZ - Azerbaijan, Baku Tel: +994 50 2233 458 parker.azerbaijan@parker.com

BE/LU – Belgium, Nivelles Tel: +32 (0)67 280 900 parker.belgium@parker.com

BG - Bulgaria, Sofia Tel: +359 2 980 1344 parker.bulgaria@parker.com

BY - Belarus, Minsk Tel: +48 (0)22 573 24 00 parker.poland@parker.com

CH - Switzerland, Etoy Tel: +41 (0)21 821 87 00 parker.switzerland@parker.com

CZ - Czech Republic, Klecany Tel: +420 284 083 111 parker.czechrepublic@parker.com

DE – Germany, Kaarst Tel: +49 (0)2131 4016 0 parker.germany@parker.com

DK - Denmark, Ballerup Tel: +45 43 56 04 00 parker.denmark@parker.com

ES - Spain, Madrid Tel: +34 902 330 001 parker.spain@parker.com

FI - Finland, Vantaa Tel: +358 (0)20 753 2500 parker.finland@parker.com

FR - France, Contamine s/Arve Tel: +33 (0)4 50 25 80 25 parker.france@parker.com

GR - Greece, Athens Tel: +30 210 933 6450 parker.greece@parker.com

HU – Hungary, Budaörs Tel: +36 23 885 470 parker.hungary@parker.com **IE - Ireland,** Dublin Tel: +353 (0)1 466 6370 parker.ireland@parker.com

IL - Israel

Tel: +39 02 45 19 21 parker.israel@parker.com

IT - Italy, Corsico (MI) Tel: +39 02 45 19 21 parker.italy@parker.com

KZ - Kazakhstan, Almaty Tel: +7 7273 561 000 parker.easteurope@parker.com

NL - The Netherlands, Oldenzaal Tel: +31 (0)541 585 000 parker.nl@parker.com

NO - Norway, Asker Tel: +47 66 75 34 00 parker.norway@parker.com

PL - Poland, Warsaw Tel: +48 (0)22 573 24 00 parker.poland@parker.com

PT - Portugal

Tel: +351 22 999 7360 parker.portugal@parker.com

RO – Romania, Bucharest Tel: +40 21 252 1382 parker.romania@parker.com

RU - Russia, Moscow Tel: +7 495 645-2156 parker.russia@parker.com

SE – Sweden, Spånga Tel: +46 (0)8 59 79 50 00 parker.sweden@parker.com

SL – Slovenia, Novo Mesto Tel: +386 7 337 6650 parker.slovenia@parker.com

TR - Turkey, Istanbul Tel: +90 216 4997081 parker.turkey@parker.com

UA - Ukraine, Kiev Tel: +48 (0)22 573 24 00 parker.poland@parker.com

UK - United Kingdom, Warwick Tel: +44 (0)1926 317 878 parker.uk@parker.com

ZA – South Africa, Kempton Park Tel: +27 (0)11 961 0700 parker.southafrica@parker.com

North America

CA – Canada, Milton, Ontario Tel: +1 905 693 3000

US - USA, Cleveland Tel: +1 216 896 3000

Asia Pacific

AU – Australia, Castle Hill Tel: +61 (0)2-9634 7777

CN – China, Shanghai Tel: +86 21 2899 5000

HK - Hong Kong Tel: +852 2428 8008

IN - India, Mumbai Tel: +91 22 6513 7081-85

JP - Japan, Tokyo Tel: +81 (0)3 6408 3901

KR – South Korea, Seoul Tel: +82 2 559 0400

MY - Malaysia, Shah Alam Tel: +60 3 7849 0800

NZ – New Zealand, Mt Wellington Tel: +64 9 574 1744

101: +64 9 574 1744

SG – Singapore Tel: +65 6887 6300

TH - Thailand, Bangkok Tel: +662 186 7000

TW - Taiwan, Taipei Tel: +886 2 2298 8987

South America

AR – Argentina, Buenos Aires Tel: +54 3327 44 4129

BR - Brazil, Sao Jose dos Campos Tel: +55 800 727 5374

CL - Chile, Santiago Tel: +56 2 623 1216

MX - Mexico, Toluca Tel: +52 72 2275 4200

European Product Information Centre Free phone: 00 800 27 27 5374 (from AT, BE, CH, CZ, DE, DK, EE, ES, FI, FR, IE, IL, IS, IT, LU, MT, NL, NO, PL, PT, RU, SE, SK, UK, ZA)



